Main Results Tabs

This document provides additional information about the main results tabs in *The Prime Machine*. For a general overview, see **tPM Help 001 Getting Started**.



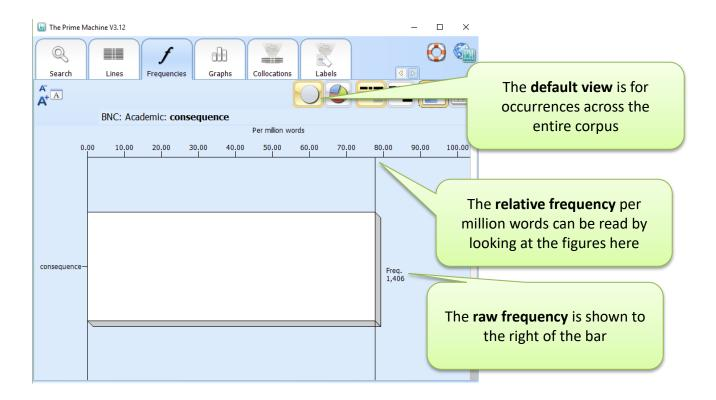
Lines / Cards and Collocations

Information about the Lines/Cards and Collocations results are provided in the Getting Started Guide. The Lines / Cards tab is the most important way to view and analyze corpus data. All the other results tabs are there to help you notice and explore the concordance lines themselves.

Frequencies

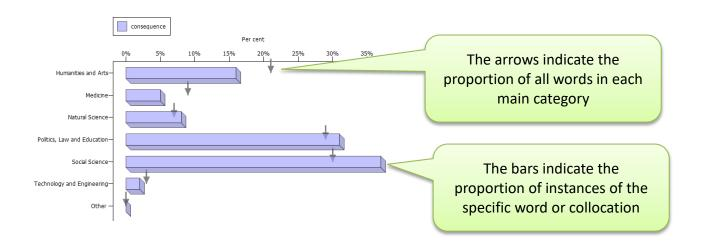
Different words (and different word forms of a base word) have very different frequencies, and you can usually find many differences between corpora (based on different genres/registers). The **Frequencies Tab** gives you quick information in the form of charts or tables, so you can see:

- The raw frequency exactly how many time the word or collocation occurs in the entire corpus;
- The relative frequency the frequency in the corpus per million words;
- The proportion of instances across the main categories of the corpus.





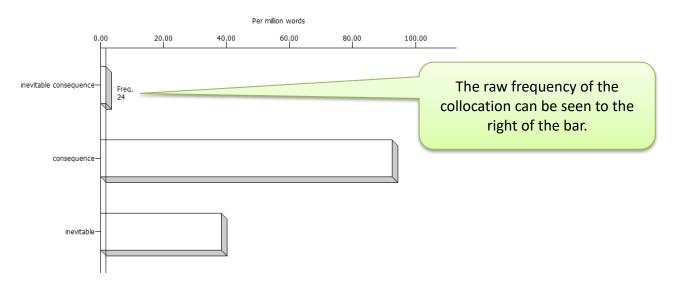
To view a breakdown of proportions of the word or collocation across the main categories, click on the coloured pie chart button.



When viewing results for a collocation, it is also possible to compare the frequencies of each individual word in the collocation as well as the collocation as a whole.



To see the frequencies of words in a collocation, click this button. The frequencies for individual words will only be shown if the collocation is stored in the database as a collocation (i.e. *, _ or | searches will not have these data).





As with many of the other charts, you can switch between viewing the data as a graph or as a table by using these buttons.

Graphs

When you complete a search for a word or collocation, square turquoise icons will usually appear in a row at the bottom of the screen. Icons appear according to whether the current search query has a relatively high proportion of instances matching each specific feature. The statistical tests are based on all instances of the word or collocation in the corpus, compared with the "norm" for that corpus.

Clicking one of the icons changes the tab to the Graphs Tab and will display a graph of its specific feature. Features can also be found by clicking on the different groups listed down the left-hand side of the Graphs Tab.

Group	Feature	Values	Level	Using text structure and rules	CLAWS tags
Headings	Title	Title; Not a title	Sentence	✓	
P	Heading	Heading; Follows a heading; Not a heading	Sentence	√	
Position in text ¹	Sentence position in text	Text Initial; Text Ending; Not text initial or text ending	Sentence	√	
	Paragraph position in text	First Paragraph; Last Paragraph; Not first or last paragraph	Sentence	√	
	Sentence position in paragraph	First Sentence; Last Sentence; Not first or last sentence	Sentence	√	
	Word position in sentence	First Fifth; First Third; Last Third; Last Fifth; Not first or last third	Word	√	✓
	Word position in sentence	Theme; Rheme; (unknown)	Word	√	
	Quotations	In Quotations; Before Quotations; After Quotations; Mid-quotation Suspensions; No Quotations	Word	√	

¹ Not all the values for features in this group are mutually exclusive. For example, words which are in the first fifth of a sentence will also be in the first third. However, paragraphs of one sentence in length and texts of one paragraph or one sentence in length are not included in the calculations for certain tendencies.

_

Icons representing features related to position



Graphs Tab: Title

This shows the proportion of concordance lines which are taken from the titles of texts.

Examples from the BNC: Newspapers sub-corpus

Only 2.3% of all words in this corpus are part of a title.

Yet three out of ten of the occurrences of the word *sport* are titles. This is partly because one of the newspapers included in this corpus had a regular column called "Sport in Short".

Tendencies to occur in text titles in the BNC: Newspapers sub-corpus.

	Frequency			
Tokens in the Newspaper sub-corpus	10,809,050	2.3%		
sport	1,268	30.5%		

Notes:

- Titles appear in bold text on the Cards.
- Not all the texts in all the corpora have titles included, so some data may be missing.
- It is **always** a good idea to look at the concordance lines to see what patterns of priming seem to occur. To filter the concordance lines, click to clear the tick mark against one or more of the features. Then click on the filter or compare buttons.

Examples from the BNC: Academic sub-corpus

Only 0.6% of words in this corpus are part of a heading.

Yet 13% of the occurrences of the word *conclusion* are paragraph headings and none of the occurrences of the word *ending* are paragraph headings. Obviously, the heading used for the last section of an academic article is usually *Conclusion*, but it also occurs very frequently within sentences.

Tendencies to be used (or not used) in paragraph headings in the BNC: Academic sub-corpus.

	Frequency	Heading
Tokens in the Academic sub-corpus	18,085,284	0.6%
conclusion	2,154	13.0%
ending	299	-

Notes:

 Additional figures are now shown for the first sentence after a heading (called follows a heading).

Graphs Tab: Text Position (sentence)

This shows the proportion of concordance lines which are text initial (the first sentence in the text), text ending (the last sentence in the text) or somewhere in between.

Examples from the Hindawi Computer Science corpus

Less than one in a hundred of all words (0.7%) are part of the first sentence.

Some of the words which frequently do occur in the first sentence of a text give a sense of how changes have occurred and progress has been made. Almost a third of the occurrences of the word witnessed are in the first sentence of a text. Other common examples in the first sentence of the text are worldwide and ubiquitous and words related to change and growth such as advances, tremendous and increasingly. Obviously, writers sometimes begin academic articles introducing the purpose of their paper, and perhaps they try to introduce the importance of the topic using words like these.

Only a tiny proportion of all words (0.5%) are part of the last sentence.

Yet almost a quarter of the occurrences of the word *hope* are in the last sentence of a text. Other fairly common examples are *intend* and *future*. Words which frequently occur in the very last sentence of a text often give a sense of looking forward to the future.

Tendencies to be used in the first or last sentence of texts in the Hindawi Computer Science corpus.

		Frequency	First sentence	Last sentence
Tokens in	Tokens in the entire corpus		0.7%	0.5%
Sense of	witnessed	31	32.3%	-
change /	advances	238	16.8%	1.7%
progress /	tremendous	60	16.7%	1.7%
growth	worldwide	94	16.0%	1.1%
	increasingly	280	14.6%	0.7%
	ubiquitous	241	12.4%	-
Sense of	intend	112	-	14.3%
looking	future	2,429	0.8%	11.5%
forward to the future	promising	453	2.4%	4.2%

Graphs Tab: Text Position (paragraph)

This shows the proportion of concordance lines which are in the first or last paragraphs of the texts.

Examples from the Hindawi Computer Science corpus

Only around 3 in 100 words are part of the first paragraph of texts.

Yet around a quarter of the occurrences of the words *advances* and *increasingly* are in the first paragraph of texts. Other words often used in the first paragraph are *emerging*, *novel*, and *growing*. These give a sense of how changes have occurred and progress has been made.

Only around 1 in 200 words are part of the last paragraph of texts.

Yet words like *hope* and *future* occur in the last paragraph much more often than that. Words which frequently occur in the last paragraph of a text often give a sense of looking forward to the future.

Tendencies to be used in the first or last paragraph of texts in the *Hindawi Computer Science* corpus.

		Frequency	First paragraph	Last paragraph
Tokens in	the entire corpus	9,847,424	3.2%	0.5%
Sense of	advances	238	26.5%	1.7%
change /	increasingly	280	24.6%	0.7%
progress /	emerging	232	22.4%	1.3%
growth	novel	1,304	18.3%	1.0%
	growing	368	16.0%	0.3%
	enhancements	111	4.5%	0.9%
	expansion	323	1.2%	1.2%
	budding	46	4.3%	-
	evolving	188	6.9%	0.5%
	fresh	76	2.6%	-
	unique	963	5.3%	0.3%
Sense of	hope	140	1.4%	22.1%
looking	future	2,429	2.5%	11.6%
forward to	anticipate	40	2.5%	2.5%
the future	expect	303	1.0%	2.3%
	trust	257	1.9%	1.2%

Graphs Tab: Paragraph Position

This shows the proportion of concordance lines which are from the first or last sentences of paragraphs.

Examples from the Hindawi Biological Science corpus

Overall, around 1 in 6 of all words are in the first sentence of paragraphs.

Yet more than half of the occurrences of the words *discuss* and *discusses* occur in the first sentence. Other words which occur quite frequently in the first sentence of paragraphs are *summarizes*, *summarizes*, *focus* and *focuses*.

The word *furthermore* tends to occur quite frequently in the first or last sentence of a paragraph.

Obviously, writers sometimes introduce a paragraph by linking to details which have already been discussed, or by summarizing the focus of the new paragraph. Towards the end of a paragraph, they may use signals like *furthermore* to take their points further.

Tendencies to be used in the first or last sentence of paragraphs in the *Hindawi Biological Science* corpus.

			First sentence	Last sentence
Tokens in t	he entire corpus	23,107,819	18.2%	17.9%
Introducing	discuss	1,048	57.0%	19.0%
or linking to	discusses	141	56.7%	12.8%
a topic.	summarize	345	50.4%	17.1%
	summarizes	281	44.1%	14.2%
	focuses	342	38.9%	15.8%
	focus	1,900	31.0%	18.9%
	consider	881	24.0%	18.6%
	considers	108	18.5%	17.6%
	argue	215	19.1%	24.2%
	argues	84	26.2%	16.7%
	center	1,365	16.1%	15.9%
	centers	360	18.6%	18.9%
Signposting	furthermore	5,368	21.9%	24.2%
	besides	1,304	19.1%	21.0%

Note:

 Some paragraphs are only one sentence long, so these results have not been counted.

Graphs Tab: Sentence Position

This shows the proportion of concordance lines where the word is in the first or last portion of the sentence. Sentences are divided into the first fifth, the first third, the last third and the last fifth.

Examples from the BNC: Academic sub-corpus

Obviously, around 20% of all words are in the first fifth of the sentence.

Yet more than three quarters of the occurrences of the words *interestingly*, *unfortunately* and *fortunately* are in the first 20% of the sentence. Also, as you might predict, many signposting words like *furthermore*, *moreover*, *firstly*, *lastly*, etc. also occur more than three quarters of the time in the first fifth.

Similarly, around 20% of all words are in the last fifth of the sentence.

Yet more than half of the occurrences of the word *respectively* and three out of ten of the occurrences of *properly* are in the last 20% of the sentence.

Tendencies to be used in the first or last 20% of a sentence in the BNC: Academic sub-corpus.

		Frequency	First 20%	Last 20%
Tokens i	n the sub-corpus	18,085,284	17.7%	22.3%
Attitude	interestingly	275	80.7%	1.5%
	unfortunately	618	78.6%	2.6%
	fortunately	148	75.0%	3.4%
Signposting	furthermore	1,442	91.9%	0.6%
	moreover	1,913	88.3%	0.9%
	lastly	132	84.8%	6.8%
	firstly	543	79.2%	0.2%
Other	respectively	1,303	2.5%	56.2%
adverbs	properly	1,008	10.7%	29.4%

Notes:

- Sentences cannot always be divided into five equal chunks, but one might expect the figures to be close to 20% on average.
- The graphs also show figures for the proportion of occurrences in the first third and last third of the sentence.
- Results may be particularly interesting for collocations, so look out for the icons at the bottom of the screen.

Graphs Tab: Theme/Rheme

This shows the proportion of concordance lines where the word is in the Theme or Rheme of the sentence. The Theme is defined as all the words leading up to the first main verb but not including it. The Rheme is the rest of the sentence.

Examples from the BNC: Academic sub-corpus

Less than one in six of all words are in Theme.

Yet more than half of the occurrences of the word *aim* are in the Theme. Also more than 30% of the occurrences of the words *experiment*, *research*, *questionnaire* and *data* are in the Theme. Obviously, *aim*, *experiment*, *research*, *questionnaire* and *data* are often the subject of sentences in academic texts.

The vast majority of the occurrences of the words *difficult* and *likely* are in the Rheme. *Likely* and *difficult* could be used in the subject, but more frequently occur later in the sentence.

Tendencies to be used in Theme or Rheme in the BNC: Academic sub-corpus.

		Frequency	Theme	Rheme
Token	Tokens in the sub-		17.2%	78.8%
	corpus			
Matters of	aim	1,616	51.0%	47.6%
academic	experiment	1,033	34.6%	60.4%
research	research	10,338	31.8%	45.5%
	questionnaire	488	31.1%	63.1%
	data	7,469	30.6%	65.4%
Related to	likely	6,680	2.9%	96.7%
certainty	explanation	1,870	27.4%	70.6%
	likely explanation	25	60.0%	40.0%
Related to	unlikely	1,349	1.6%	98.1%
doubt				
	dubious	139	15.8%	83.5%
Related to	difficult	4,686	3.5%	95.8%
difficulty	challenging	258	12.8%	82.2%
	tough	126	13.5%	83.3%
Related to	feasible	287	5.6%	92.7%
practicality	viable	204	11.8%	87.7%

Note:

 This measure relies on automatic part-of-speech tagging and so the results may not be 100% accurate.

Group	Feature	Values	Level	XML / other encoding	CLAWS tags
CMVYN	Complexity	Simple Sentence Projecting Sentence Complex Sentence	Sentence		√
Ŭ\	Modality	Volition/prediction; Permission/possibility/ability; Obligation/necessity; No modals	Sentence & Word		√
	Voice	Active Voice/Other; Passive Voice; Basic be; Basic have	Sentence & Word		✓
	Polarity	Is; Is not	Sentence & Word		✓
Det. & Prep. group	Part of Speech	Noun; Proper Noun; Pronoun; Number; Adjective; Verb; Adverb; Other/Unknown	Word		√
D®? Prep	Determiners	Definite article; Possessive; Indefinite article; No articles	Word		√
	Prepositions	Near Prepositions; Not Near Prepositions	Word		✓

Icons representing features related to colligation Simple sentences **Projecting Sentences** Complex sentences Volition/Prediction Permission/Possibility/ Obligation/Necessity modals Ability modals modals have have have Active voice/other Passive voice Basic to be Basic to have



Graphs Tab: Complexity

This shows the proportion of concordance lines where the sentence is grammatically complex. A complex sentence includes at least one of the following.

- a subordinating conjunction (e.g. *if*, *because*)
- as, than, that or whether as a conjunction

Examples from the BNC: Newspapers sub-corpus

Only about one third of all words in the newspaper sub-corpus are in complex sentences.

4 out of 5 of the occurrences of the word *that* are marked as being complex. This is not at all surprising given that *that* is a conjunction.

However, several other words including *indications*, *stating*, *argues* and *convince* also occur more than 70% of the time in complex sentences. These words are probably used in complex sentences containing *that*.

The word *survey* occurs 41.1% of the time in complex sentences in newspapers.

endencies to be used in Complex or Simple sentences in the BNC: Academic sub-corpus.					
<u> </u>		Frequency	Complex	Simple	
Tokens	in the Academic sub-	18,085,284	49.7%	50.3%	
	corpus				
	survey	2,226	38.9%	61.1%	
Other	project	3,646	24.5%	75.5%	
matters of	projects	1,006	37.4%	62.6%	
academic	questionnaire	488	28.3%	71.7%	
research	research	10,338	30.2%	69.8%	
	samples	1,387	32.4%	67.6%	
	studies	7,155	32.8%	67.2%	
Related to	fact	8,255	77.6%	22.4%	
evidence	facts	1,953	59.3%	40.7%	
	detail	1,763	39.2%	60.8%	
	details	1,349	37.6%	62.4%	
	statistic	40	47.5%	52.5%	
	statistics	1,052	34.7%	65.3%	
Adjectives	arguable	115	91.3%	8.7%	
	practicable	192	85.4%	14.6%	
	doubtful	311	81.0%	19.0%	
	chargeable	136	77.9%	22.1%	
	unreasonable	386	76.7%	23.3%	
	achievable	54	51.9%	48.1%	
	noticeable	247	50.6%	49.4%	
	detectable	170	47.1%	52.9%	
	observable	168	46.4%	53.6%	
	considerable	3,031	45.3%	54.7%	
Adverbs	reasonably	921	72.7%	27.3%	
	unreasonably	98	83.7%	16.3%	
	conclusively	78	79.5%	20.5%	
	surprisingly	519	40.8%	59.2%	
	remarkably	285	43.9%	56.1%	
	moderately	140	37.1%	62.9%	

Notes:

- In the *BNC: Academic* sub-corpus, the overall balance between complex and simple sentences is roughly equal (50%).
- Figures for **Projecting** sentences are now displayed separately from other forms of **Complex** sentences.

Limitations on the modal groupings included in the software

Groupings from Biber et al. (1999, p. 489)	Groupings in The Prime Machine		
	Included	Excluded	
Permission/Possibility/Ability:			
can	can		
could	could		
may	may		
might	might		
Obligation/Necessity:			
must	must		
should	should		
have to		have to	
(had) better		(had) better	
(have) got to		(have) got to	
need to	need to		
(be) supposed to		(be) supposed to	
ought to	ought to		
Volition/Prediction			
will	will		
would	would		
shall	shall		
be going to		be going to	
Past time:			
used to		used to	

Graphs Tab: Modality

This shows the proportion of concordance lines which contain modal verbs within 4 words to the left of the main search word.

Modals are counted in three groups.

- can, could, may and might
- must, should, need and ought
- will, would and shall

Examples from the BNC: Academic sub-corpus

Less than 5% of words in the corpus are near modal verbs.

Yet words like *legitimately, usefully, conceivably* and *easily* are often used with the words can, could, may or might.

Words like *remembered, noted, emphasised* and *stressed* are often used with the words *must, should, need to* or *ought to*. Other words often used with these modals are *carefully* and *surely*.

Words like *suffice*, *cease*, *depend* and *disappear* are often used with the words *will*, *would* or *shall*. Other words often used with these modals are *examine*, *argue* and *discuss*.

Tendencies to be used with three groups of modal verbs in the BNC: Academic sub-corpus.

		can, could,	must, should,	will, would,
	Frequency	may, might	need, ought	shall
Tokens in the sub-corpus	18,085,284	2.3%	0.8%	1.5%
legitimately	90	81.1%	-	-
usefully	155	70.3%	-	1.3%
conceivably	108	59.3%	-	1.9%
easily	1783	39.5%	0.7%	3.2%
remembered	324	3.1%	40.7%	6.8%
noted	2001	4.2%	17.3%	1.9%
emphasised	363	1.1%	16.8%	-
stressed	681	1.2%	10.6%	1.0%
carefully	754	2.0%	11.1%	2.9%
surely	700	3.9%	9.6%	8.6%
suffice	186	10.2%	9.1%	50.0%
cease	252	4.4%	8.3%	37.7%
depend	1184	8.4%	4.1%	35.5%
disappear	184	8.2%	1.6%	29.3%
examine	1487	3.6%	2.8%	22.5%
argue	1464	13.0%	0.3%	19.4%
discuss	971	5.5%	1.8%	17.7%

Notes:

- It is a good idea to look at the concordance lines to see which modal verbs within each group are used most often.
- None of the words given as examples here are always used with modal verbs, but the proportions are higher than those of most other words.

Graphs Tab: Voice

This shows the proportion of concordance lines which are passive voice.

To be counted, passive voice verbs must have a passive auxiliary verb (e.g. is, was, got).

Passive voice is usually associated with formal writing like academic articles, but we can see some differences in the kinds of verbs used in passive voice in newspapers.

Examples from the BNC: Newspapers sub-corpus

Less than a quarter of all words are in sentences which are passive voice.

Yet words like *prosecuted*, *remanded*, *discharged*, *rewarded* and *punished* occur more than three quarters of the time in passive voice sentences. These verbs are often associated with police actions and frequently occur in passive voice sentences.

Words like *forgiven*, *tempted*, *understood* and *debated* also occur very frequently in passive voice sentences.

Words describing actions like *clinched* and *jumped* typically do not occur in passive voice sentences. This is also true of words which describe states like *tired*, *worried* and *failed*.

Tendencies to be used (or not used) in passive voice sentences in the BNC: Newspapers sub-corpus.

				Active voice
		Frequency	Passive voice	/ other
Tokens	in the sub-corpus	10,809,050	22.7%	77.3%
associated	prosecuted	76	88.2%	11.8%
with police	remanded	244	85.2%	14.8%
actions	discharged	119	82.4%	17.6%
	rewarded	166	79.5%	20.5%
	punished	94	78.7%	21.3%
	forgiven	84	83.3%	16.7%
	tempted	125	82.4%	17.6%
	debated	67	76.1%	23.9%
	understood	460	75.7%	24.3%
actions	clinched	146	6.8%	93.2%
	jumped	415	9.2%	90.8%
states	tired	237	10.1%	89.9%
	worried	584	14.6%	85.4%
	failed	1,708	17.5%	82.5%

Notes:

- Interestingly, the overall proportions in the *BNC: Academic* sub-corpus are much higher with more than one third of sentences in passive voice.
- Figures for sentences with the basic form of *to be* and the basic form of *to have* are now displayed separately from other Active Voice/Other sentences.

Graphs Tab: Polarity

This shows the proportion of concordance lines where the sentence is negative.

Negative sentences contain the word *not*.

Examples from the BNC: Academic sub-corpus

Less than 1 in 5 words occur in sentences containing the word not.

Yet words like watertight, invalidate, necessarily, preclude and dissimilar seem to occur quite frequently in sentences with the word not. The word always occurs in sentences containing the word not more than one third of the time. These frequencies are high given the overall low proportion of negative sentences and given that these words all seem to have strong meanings.

Tendencies to be used in negative sentences in the BNC: Academic sub-corpus.

	Frequency	Negative	Positive
Tokens in the sub-corpus	18,085,284	16.9%	83.1%
watertight	15	73.3%	26.7%
invalidate	52	69.2%	30.8%
necessarily	2,014	69.1%	30.9%
preclude	128	65.6%	34.4%
dissimilar	114	64.9%	35.1%
always	4,879	34.5%	65.5%

Graphs Tab: Definite/Indefinite

This shows the proportion of concordance lines where there is an article or possessive within 4 words to the left of the main search word.

They are grouped in this way:

- Definite articles (the)
- Possessives (e.g. my, your, 's)
- Indefinite articles (a, an, every, no)

Examples from the BNC: Academic sub-corpus

Around a quarter of all words are near definite articles or possessives.

Words ending in "-est", usually follow \underline{the} , with 97% or more of the occurrences of the words biggest, widest, slightest, broadest, earliest, finest, richest, largest and poorest near definite articles or possessives.

Less than 1 in 10 of all words are near indefinite articles.

However, words like *lot*, *handful*, *variety* and *dozen* usually follow <u>a</u>, with 72% or more of the occurrences near indefinite articles.

Tendencies to be used with two groups of articles and possessives in the BNC: Academic sub-corpus.

	sea man the groups of	•	Definite article	
		Frequency	or possessive	Indefinite article
Tokens	in the sub-corpus	18,085,284	25.5%	8.2%
superlative	biggest	121	100.0%	-
adjectives	widest	63	100.0%	-
	slightest	53	100.0%	-
	broadest	62	98.4%	-
	earliest	473	97.7%	0.2%
	finest	70	97.1%	-
	richest	75	97.3%	-
	largest	793	97.2%	-
	poorest	142	97.2%	-
related to	handful	123	10.6%	87.0%
quantities	lot	719	11.3%	84.8%
	variety	2,337	16.3%	74.2%
	dozen	123	16.3%	72.4%
objects of	survey	2,226	48.4%	30.7%
academic research	questionnaire	488	40.0%	43.0%

Tendencies to be used with two groups of articles and possessives in the BNC: Newspapers sub-corpus.

chachers to be asea with the greaps o	and discount and processes		papers sam serpas.		
	Definite article				
	Frequency	or possessive	Indefinite article		
Tokens in the sub-corpus	10,809,050	24.7%	9.0%		
survey	1096	41.7%	46.2%		
questionnaire	25	28.0%	60.0%		

Notes:

- Obviously, you can get a sense of how often a word is used as a noun by looking at these figures.
- Figures for Possessives are now shown separately from Definite Articles.

Graphs Tab: Prepositions

This shows the proportion of concordance lines where there is a preposition within 4 words either side of the main search word.

Prepositions include:

- General prepositions (e.g. at, on, by)
- for, of, with or without as prepositions

Examples from the BNC: Academic and BNC: Newspapers sub-corpora

A little more than half of all words in these corpora are near prepositions.

Yet 99% of the occurrences of the word *spite* are near prepositions while none of the occurrences of the word *despite* are near prepositions.

Sometimes similar words can be quite tricky to use correctly when writing in a foreign language, but a quick search for *despite* vs. *spite* in either of these corpora can show preposition patterns very clearly. We would expect the concordance lines to show us *despite* near verbs and in the phrase "despite the fact". We would also expect to see *spite* used in sentences in the phrase "in spite of".

Examples for tendencies to be used with (or without) prepositions in the BNC: Academic sub-corpus.

	(
	Frequency	Prepositions	No prepositions
Tokens in the sub-corpus	18,085,284	58.0%	42.0%
spite	476	98.7%	1.3%
despite	2,750	-	100.0%

Examples for tendencies to be used with (or without) prepositions in the BNC: Newspapers sub-corpus.

	Frequency	Prepositions	No prepositions
Tokens in the sub-corpus	10,809,050	52.3%	47.7%
spite	279	98.9%	1.1%
despite	2,261	-	100.0%

Examples for tendencies of collocates of of to be used with prepositions in the BNC: Academic sub-corpus, along with the proportion s accounted for by collocations containing of.

		Frequency	Prepositions	of	Others
Tokens in the A	cademic sub-corpus	18,085,284	49.7%		
beginning or	advent	188	100.0%	97.3%	with
presence	outbreak	165	96.4%	86.1%	
	commencement	124	96.0%	83.9%	at
	onset	413	95.2%	71.7%	

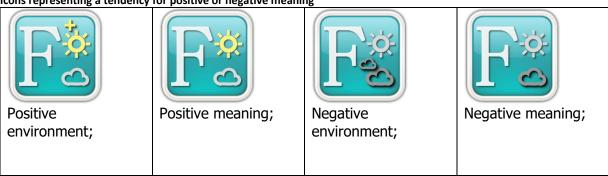
	presence	2,485	94.3%	67.9%	
	aftermath	139	94.2%	80.6%	in
	dissemination	159	90.6%	61.0%	
	conception	1,129	90.3%	71.7%	
	beginnings	160	90.0%	59.4%	from
	adoption	581	89.5%	43.5%	
absence	irrespective	361	100.0%	100.0%	
or destruction	regardless	372	98.7%	97.8%	
	absence	2,232	96.7%	79.7%	in
	abandonment	152	94.7%	77.0%	
	breaches	161	93.8%	71.4%	
	breach	1,844	93.5%	72.9%	for
	removal	549	93.1%	66.5%	from
	demise	181	91.2%	58.0%	
	destruction	461	89.6%	52.7%	
range or	sorts	425	98.8%	86.8%	
number	kinds	1,569	98.6%	80.4%	
	lots	110	98.2%	90.0%	
	kind ²	4,267	97.1%	≥61.5%	
	amounts	762	96.5%	48.4%	
	sort	1,858	95.7%	69.6%	
	variety	2,337	95.5%	85.0%	
	handful	123	95.1%	91.9%	
	number	10,648	94.5%	84.0%	
	plenty	191	94.2%	82.7%	
	proportion	2,484	93.9%	77.4%	
	aspects	2,776	93.6%	82.9%	
	combination	1,201	93.3%	68.7%	with, by
	series	2,814	92.3%	64.7%	
	subset	139	92.1%	71.2%	
	mixture	474	91.6%	66.5%	with
	parts	2,765	90.4%	59.9%	
	aspect	1,391	90.2%	75.3%	
	stages	1,290	89.7%	42.2%	at, in

_

² The proportion of cases collocating with *of* exceeds the figure shown because 39.0% of occurrences are for the collocation *of* .. *kind*, while 61.5% are for the collocation *kind of*. However, some of these may coincide as in the phrase *of the kind of*.

Group	Feature	Values	Level	Basis
Feeling	Meanings	Positive environment; Positive meaning; Negative environment; Negative meaning; Neutral/Unknown	Word	CLAWS tags, UCREL Semantic Tags and Wordlists

Icons representing a tendency for positive or negative meaning



Figures for these features are calculated in the following way:


- 1. Words (and multiword units) are tagged in the database using UCREL's Semantic Tagging System (Rayson, 2008)
- 2. 24 Semantic Tags with a strong positive or negative meaning are then used, along with the original wordlists (based on sources mentioned earlier)

 A1.1.2 Damaging And Destroying, A1.4 Chance, Luck, etc.
- 4. Words in a 4 word window either side of these tagged words are marked in the database as being in a positive or negative context.
- 5. Since words on these wordlists will always be marked, a further flag indicates whether at least one other word in the 4 word window is also on the list.
- 6. Contingency tables are then used to create lists of words and collocations, following the same procedure as used for other features of lexical priming in *The Prime Machine*.

Group	Feature	Values	Level	XML / other encoding	CLAWS tags
Repetition	Repetition	Same form Same stem Not repeated	Word		

Icons representing a tendency for repetition





Repetition of the same form

Repetition of the same stem

Graphs Tab: Repetition

This shows the proportion of concordance lines where the main search word occurs more than twice in the same neighbourhood (one sentence before or after the sentence containing the word).

Labels

Corpus tools usually have a Key Word function, letting you see which words are *key* in a text or group of texts. The Labels Tab shows this kind of information the other way round; it tells you in which kinds of text your chosen word is *key*.

To do this, it compares the frequency of a word (or collocation) in one part of the corpus with its frequency in the rest of the corpus. You begin with a word or collocation – the one you are interested in – and the computer splits the corpus up into hundreds or thousands of pieces, based on the labels (metadata) which are attached to different sections or texts within the corpus.

What could Key Labels tell the user?

- For the teacher
 - o Check the kinds of labels to see what kind of examples we're going to pick up;
 - o Is it balanced?
- For the language learner student
 - See typical uses
 - Understand "prohibited" use

Text Labels (from Metadata)

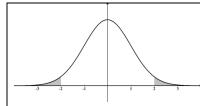
Text labels include the main category of a text (e.g. Fiction or Academic). They may also include information about the publisher, the source or the genre.

Text Labels (from MAT)

Multidimensional analysis is a corpus method which assigns scores to a text for a number of dimensions based on the occurrence of groups of linguistic features.

All of the texts in every online corpus have been processed using MAT (Nini 2014). Labels are added to each corpus text according to the scores for each of the 6 dimensions, following the dimensions used in MAT and Biber (1988).

Dimension	Score	Label
Involved <-> Informational	≥+5.199336 >+3.71899 ≤ -3.71899 ≤ -5.199336	Highly Involved (MAT) Involved (MAT) Informational (MAT) Highly Informational (MAT)
Narrative <-> Non-Narrative	≥+5.199336 >+3.71899 ≤ -3.71899 ≤ -5.199336	Highly Narrative (MAT) Narrative (MAT) Non-Narrative (MAT) Highly Non-Narrative (MAT)
Context-Independent <-> Context-Dependent	≥+5.199336 >+3.71899 ≤ -3.71899 ≤ -5.199336	Highly Context-Independent (MAT) Context-Independent (MAT) Context-Dependent (MAT) Highly Context-Dependent (MAT)
Overtly Persuasive <-> Less Overtly Persuasive	≥+5.199336 >+3.71899 ≤ -3.71899 ≤ -5.199336	Highly Overtly Persuasive (MAT) Overtly Persuasive (MAT) Less Overtly Persuasive (MAT) Much Less Overtly Persuasive (MAT)
Abstract Information <-> Non-Abstract Information	≥+5.199336 >+3.71899 ≤ -3.71899 ≤ -5.199336	Highly Abstract Information (MAT) Abstract Information (MAT) Non-Abstract Information (MAT) Highly Non-Abstract Information (MAT)
Online Informational Elaboration <-> Less Online Informational Elaboration	≥+5.199336 >+3.71899 ≤ -3.71899 ≤ -5.199336	Highly Online Informational Elaboration (MAT) Online Informational Elaboration (MAT) Less Online Informational Elaboration (MAT) Much Less Online Informational Elaboration (MAT)



How Cut-offs Were Determined

When presenting results from Multidimensional Analysis, researchers often interpret the scores on the dimensions in different ways.

In tPM when MAT results are added to the corpus as Labels, the figures ± 3.71899 and ± 5.199336 were determined in this way:

- It was noted that with z-scores, we can expect 99.7% of the data points to be plus or minus 3 standard deviations from the mean.
- For corpus linguistics, 99.99% is often used for other calculations (e.g. keyness).
- To calculate the standard deviations required for 99.99% and 99.99999% of the data, the NORMSDIST function and Goal Seek operations in Microsoft Excel.

Producer Labels (from Metadata)

The Producer box contains any labels related to the author or speaker. Producer labels provide information about the writer or speaker (e.g. their name, age, gender, etc.). Many corpora do not have detailed information about the author or speaker, but if metadata is available, statistically significant results will be displayed here.

Section Labels (from text formatting and metadata)

The Section box contains any labels related to the Section in which the word or collocation appears. Section labels are the sub-headings of a text (e.g. Abstract, Introduction or Conclusion). If headings and subheadings are available in the corpus, statistically significant results will be displayed here.

Neighbourhood Labels (from UCREL's Semantic Tags)

Neighbourhood labels are based on repeated semantic tags for words and phrases in the current card. It gives a kind of summary of the semantic tags associated with the wider co-text of the specific word or collocation. The arrows in the top right of the screen allow you to adjust the number of repeated tags required for the semantic tag to qualify.



It works in this way:

- 1. Words (and multiword units) are tagged in the database using UCREL's Semantic Tagging System (Rayson, 2008).
- 2. Links between Semantic Tags and Sentences are then stored in the database
- 3. Additional links are added to each sentence if the adjacent sentences also contain with the same semantic tags
- 4. Bonds are established between Semantic Tags and Sentences based on minimums of 2-8 links.

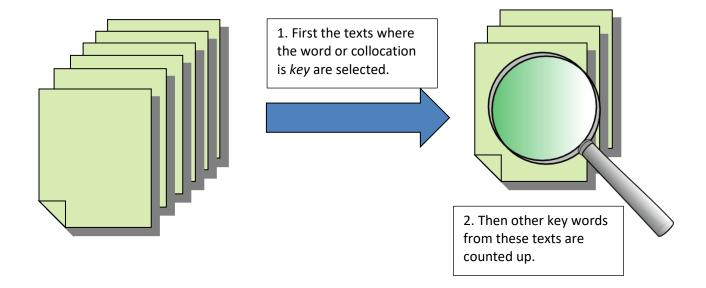
Note:

Some labels have been slightly re-worded to try to make the meanings clear:

Evaluation: True/False & -1 → Evaluation: False

Associates

Key Associates are calculated by finding texts in which the word or collocation is *key*, and then finding other words that are often key in these same texts.



If the corpus has more than one major category, the Key Associates are displayed in boxes according to the categories where the word or collocation you have searched for appears most. These key associates are based on key word calculations using each text in the category, compared with texts in all the other categories within the same corpus.

If a corpus only has one major category, the key words are based on comparing each individual text in the corpus against the British National Corpus (1994) as a reference corpus.

The bars at the top of the boxes of Associate Clouds show the proportion of instances for each category displayed.

References

Biber, D. (1988). *Variation across Speech and Wri*ting. Cambridge: Cambridge University Press.

Nini, A. 2014. *Multidimensional Analysis Tagger 1.1 - Manual*. Retrieved from: http://sites.google.com/site/multidimensionaltagger.

Rayson, P. (2008). "From key words to key semantic domains." *International Journal of Corpus Linguistics* 13(4): 519-549.

Support

The Prime Machine is still undergoing development. For further information see http://help.theprimemachine.com

Need more details?

If you need more information about any feature of The Prime Machine, or if you have other suggestions and feedback, please complete the short feedback questionnaire, following the link from the home page: www.theprimemachine.net

Last Updated: Friday, October 26, 2018